

Pharma Service Catalogue
Pharmaceutical Laboratory Services



# One-stop shop pharma facility

## **ASSETS**

- Scientific Excellence dedicated to chemical and microbiological tests on food, pharmaceutical products, biocides, medical devices, cosmetics and food products
- Top Level Quality Accreditations
- GMP & GLP Authorization
- Unique Technological Platform
- Global European Front Office

# PHARMACEUTICAL GMP LABS

Mérieux NutriSciences is a valued partner to the global healthcare industry, offering R&D and quality control testing of pharmaceutical products and medical devices.

Our fully equipped, state-of-the-art laboratories offer comprehensive testing services in compliance with euGMP/cGMP. Investigation studies and contract research services are provided according to customer specifications.

#### Dedicated GMP/GLP area of about 2800 m<sup>2</sup>

3 independent laboratories and huge storage capacity in the same facility:

- R&D Lab
- Chemical Lab
- Microbiological Lab (equipped with 2 Cleanrooms)
- Climatic Chambers (>320 m³, all ICH conditions covered)

# **ANALYTICAL TECHNIQUES**

Amino Acid Analyzer

Atomic Absorption Spectroscopy (AA-FIAS) Atomic Absorption Spectroscopy (AA-Flame) Atomic Absorption Spectroscopy (AA-GF)

BET (Brunauer-Emmett-Teller)

Cell Culture Techniques

Differential Scanning Calorimetry (DSC)
Dissolution System for solid forms (Apps 1&2)
Dissolution System for Chewing-gums
Densimetry (included Tapped Density)
Disintegration System

Electrophoresis (capillary & gel)

Flow Cytofluorimetry

Granulometry (Analytical sieving) (micro)
Granulometry (Dynamic light scattering) (nano)
Granulometry (Laser light diffraction) (micro)
Granulometry (Dry Powder Laser Diffraction)
Gas Chromatography (GC-FID)
Gas Chromatography (GC-TCD)
Gravimetry
Head-Space Gas Chromatography (HS-GC)

ICP Atomic Emission Spectroscopy (ICP-AES)
ICP Mass Spectroscopy (ICP-MS)
Ionic Chromatography/ED
Ionic Chromatography/PAD
IR Spectroscopy (with ATR/µFT-IR)

Karl-Fisher (coulometric & semi-micro)

Liquid Chromatography (HPLC/ELSD) Liquid Chromatography (HPLC/DAD) Liquid Chromatography (HPLC/RID) HR Mass Spectrometry (Q/Orbitrap)
MALDI-TOF
Mass Spectrometry (GC-MS/MS)
Mass Spectrometry (LC-MS/MS)
Melting Point (metal block)

Nucleic Acid Sequencing

Optical Microscopy
Osmometry

pH-metry Polarimetry

Rifractometry Real Time PCR

SDS-PAGE
Spectrofluorimetry
Spectrophotometry (UV-Vis)
Scanning Electron Microscopy (SEM/EDS)

Tensiometry

Thin Layer Chromatography (TLC)
Titrimetry (acid-base)
Titrimetry (colorimetric)
Titrimetry (complexometric)
Titrimetry (potenziometric)
Transmission Electron Microscopy (TEM)
TOC

Viscosimetry (capillary and rotational)

Western blot

X-Ray Diffraction (XRD) X-Ray Fluorimetry (XRF)

# Analytical Techniques available in GxP Facilities

# PHARMACEUTICAL SERVICES

- 6 Quality controls
- 8 Investigation studies
- **14** Absorption studies
- 16 R&D and validation activities
- 17 Stability & storage
- 18 Cleaning and disinfectants validation
- 19 Environmental services for pharma facilities
- 20 Other services
- 22 Acknowledgements & authorizations

# **QUALITY CONTROLS**

The QC Labs of Mérieux NutriSciences offer a complete portfolio of GxP-compliant studies and laboratory analyses useful for the **release of raw materials** (API and excipients) and **finished pharmaceutical products**, as required as part of the drug development manufacturing and commercialization process.

#### Physical testing

- Dissolution and disintegration tests
- Particle size
- Spectral analyses
- Polymorphism (XRD)
- Visible and sub-visible particle counting

#### **Chemical testing**

- Chemical Characterization
- Related substances
- Elemental impurities
- Nitrosamine impurities
- Ninhydrin-positive substances
- Residual analyses (solvents, mycotoxins, genotoxic impurities)
- Other residues and contaminants

#### The main features

- more than 10.000 analytical procedures applied according to official (EP, BP, USP, JP, FCC, JECFA, etc.) and sponsors methods
- more than 50 different analytical techniques available in the same site
- GLP & GMP quality systems available

#### Phisico-chemical and microbiological testing services on:

- fine chemicals
- active ingredients
- excipients
- additives
- finished products
- packaging materials
- packaging & containers

#### Microbiological testing

- TAMC and TYMC
- Sterility Test
- Bioburden Test
- Challenge Test
- Microbial Assays for Antibiotics
- Bacterial endotoxins detection (LAL Test) PHEUR 2.6.14 and USP<161>
- Monocyte Activation Test (MAT) in vitro test for pyrogen detection EP 2.6.30

#### **Microorganism identification**

Microorganism Identification by MALDI-TOF - Matrix Assisted Laser Desorption Ionization-Time of Flight.

#### MALDI-TOF systems available

- BrukerDaltonics-BiotyperSoftware
- Vitek-MS (Biomerieux)-SaramisSoftware

If identification by MALDI-TOF, is not reliable, we apply **identification by 16S rDNA for bacteria and D2LSU for yeast and molds**.

#### **Biopharmaceuticals characterization**

- Amino acids composition
- Terminal amino acid sequence
- Peptide mapping
- Accurate mass



### INVESTIGATION STUDIES

Thanks to a long-standing collaboration with Pharmaceutical companies at international level, the Pharma Labs can investigate the pharmaceutical sample to ensure its safety, **identifying the presence of impurities, foreign particle** or **unknown impurities**.

QUALITY ISSUE	POTENTIAL INVESTIGATION	METHODS
IMPURITIES	Controls of impurities Quantification of genotoxic impurity	<ul><li>LC-MS/MS (APCI/ESI)</li><li>LC-HRMS</li><li>GC-MS</li><li>GC-MS/MS</li></ul>
FOREIGN PARTICLES	Identification of foreign particles	<ul> <li>traditional optical equipment</li> <li>microscope-ATR-FTIR</li> <li>µFTIR / chemical imaging</li> <li>SEM-EDS</li> <li>TEM-EDS</li> </ul>
OOS UNKNOWN IMPURITIES	Identification of unknown impurities	<ul> <li>LC-HRMS (LC-UHPLC-Q Exactive Focus)</li> <li>GC-HRMS (GC-SPME/HS-Q Exactive)</li> <li>NMR (in outsourcing with a specialized partner)</li> </ul>

# **Controls of Impurities**

Mérieux NutriSciences GxP Facilities could develop and validate suitable and high sensitive methods to detect, identify and quantify organic and inorganic impurities at trace levels. Impurities are identified and quantified by means of state-of-the-art analytical equipment's.

#### **Organic impurities**

- Control of starting materials, by-products, intermediates (including chiral impurities) in compliance with pharmacopoeia requirement or Sponsor specifications.
- Degradation products characterization by means of forced degradation studies (stress test) under acidic, basic, oxidative, and various heat and lightexposure conditions.

#### Analytical techniques

- LC-MS/MS, LC-HRMS
- GC/MS, GC-MS/MS, GC-HRMS
- ICP/MS, ICP/OES
- XRD
- MALDI-TOF/TOF
- IC
- AAA

and many others

#### Inorganic elemental impurities

Elemental impurities need to be monitored in drugs as they could be toxic for humans, interfere with drug stability and shelf-life, and cause unwanted side effects to humans. ICH Q3D guideline aims at limiting the presence of elemental impurities in drug products using the principles of risk management as described in ICH Q9: risk-based quality control strategy.

#### Our testing services

- screening tests
- methods development and validation according to Eur. Ph. 2.4.20 or USP <233>
- quality controls
- analytical batch release

Moreover, Mérieux NutriSciences supports customers to define the most appropriate:

- testing strategy
- sample preparation procedure
- analytical technique (e.g. ICP/MS, ICP/AES, GF-AA, AA-FIAS, XRF, etc.)
- suitable testing plan to determine all the requested
- elemental impurities at the required safe level/LOQ

Mérieux NutriSciences is registered at the US FDA as Testing Facility in compliance with cGMP requirements and guarantees data integrity in compliance with the requirements of CFR 21 part 11 and Eudralex Annex XI.

Residual solvents according to pharmacopoeia and ICH Q3C specifications

## **Genotoxic impurities**

Mérieux NutriSciences' long-standing experience in residual analysis can **support the Pharmaceutical Companies for the genotoxic impurities identification and determination following a tired approach:** 

- Search for in-house/official suitable methods already available
- Method development by means of high sensitive and state-of-the-art technologies
- Method validation in full compliance with ICH Q3A/B and ICH Q2 guidelines

#### **Genotoxicity safety tests**

- Bacterial reverse mutation test (Ames test) OECD 471 (in vitro test)
- Mammalian cell micronucleus test OECD 487 (in vitro test)
- Mammalian cell gene mutation test using thymidine kinase gene OECD 490 (in vitro test)
- Mammalian erythrocyte micronucleus test OECD 474 (in vivo test)

Other safety tests are available in our Toxicological Labs for Cytotoxicity, Toxicity, Sensitization, Irritation.

#### Identification of unknown impurities

Merieux NutriSciences proposes different analytical approaches for the identification of unknown impurities following customized testing strategies:

- Method Analytical Transfer
- Non-MS compatible method adaptation for MS analysis
- HRMS MS/MS analysis for accurate mass determination
- Structure estimation based on accurate mass and fragmentation
- Isolation and/or enrichment of the impurity (if needed)

#### **Analytical techniques**

- LC-HRMS (LC-UHPLC-Q Exactive Focus)
- GC-HRMS (GC-SPME/HS-Q Exactive)
- NMR (outsourced to specialized partner)

#### **Determination of Nitrosamine Impurities (NI)**

Our GMP facility is equipped with a dedicated lab equipped with the most sensitive analytical techniques available for nitrosamine impurities in APIs and DP (i.e. LC-MS/MS, LC-HRMS, GC-MS/MS, GC-HRMS).

#### Applicable testing for different phases of NI evaluation

#### **RISK EVALUATION**

- GMP or NON-GMP screening limit tests on raw materials of drug products supporting the Risk Assessment process in case of missing information:
  - Multiresidual nitrosamines analysis
  - Single nitrosamine analysis (with or without reference standard)
  - Nitrosation Assay Procedure NAP tests

#### **CONFIRMATORY TESTING**

- Method development & validation
- GMP quantitative tests with validated methods on high risk nitrosamine(s)

#### NEW MARKETING AUTHORISATION AND BATCH RELEASE

- GMP screening quantitative tests to demonstrate nitrosamines absence before applying for new MA
- GMP QC tests for analytical batch release

#### **ALERTS MANAGEMENT**

- Target method development & validation (rush service)
- GMP quantitative tests on APIs and DPs on the market



#### Contaminants labs

- > 60 FTEs (Technicians / Experts)
- 16 GC Mass Spectrometry
- 28 LC Mass Spectrometry

#### Science center & R&D

- 27 FTEs (Technicians / Experts / Project Managers)
- 10 GC Mass Spectrometry
- 12 LC Mass Spectrometry

#### **GMP facility nitrosamines laboratory**

- > 8 FTEs (Technicians / Experts / Project Managers)
- 5 LC Mass Spectrometry (MS/MS + HRMS)
- 3 GC Mass Spectrometry (MS + MS/MS + HRMS)

GMP equipment / comput. systems qualification

#### **Nitrosamines testing on APIs and DPs**

#### Multiresidual analysis - standard set

- 1. N-Nitrosodimethylamine (NDMA)
- 2. N-Nitrosodiethylamine (NDEA)
- 3. N-Nitrosomethylethylamine (NMEA)
- 4. N-nitrosoethylisopropylamine (NEIPA)
- 5. N-methyl-4-aminobutyric acid (NMBA)
- 6. N-nitrosodiphenylamine (NDPHA)
- 7. N-nitrosodi-n-propylamine (NDPA)
- 8. N-nitroso-diisopropylamine (NDIPA)

- 9. N-nitroso-di-n-butylamine (NDBA)
- 10. N-nitrosomethyphenylammina (NMPA)
- 11. N-nitroso-di-ethanolamine (NDELA)
- 12. N-nitroso-piperidine (NPIP)
- 13. N-nitroso-pyrrolidine (NPYR)
- 14. N-nitroso-morpholine (NMOR)
- 15. 1-Nitroso-4-methyl piperazine (MeNP)

#### Nitrosamines testing on APIs and DPs - specific methods (not exhaustive list)

- Glycazide impurity B
- 1-nitroso-4-(2-hydroxyethyl)-piperazine (Opipramol, Aripiprazol)
- N-methyl-N-nitrosophenylethylamine (NMPEA)
- Methyl-N-Nitroso-Indoline (Indapamide)
- N-nitroso-desalkylquetiapine (NDAQ) (Quetiapine)
- N-Nitroso-Azathioprine
- N-Nitroso-Atenolol
- N-Nitroso-Benazepril
- N-Nitroso-Impurity A Benzydamine
- N-Nitroso-Betahistin
- N-Nitroso-Biotin
- N-Nitroso-CAF (Calcium Folinate)
- N-Nitroso-Ciprofloxacin
- N-Nitroso-Clonidine
- N-Nitroso-Diclofenac
- N-nitroso-Diphenhydramine
- N-Nitroso-Dorzolamide
- N-Nitroso-Duloxetine
- N-Nitroso-Enalapril
- N-Nitroso-Fluoxetine
- N-Nitroso-Folic Acid
- N-Nitroso-Furosemide
- N-Nitroso-Flumazenil
- N-Nitroso-Guanidine (Triamterene)
- 4-Nitroso-Hydrochlorothiazide

- N-Nitroso-Lisinopril
- N-Nitroso-Metoprolol
- N-Nitroso-Naphazoline
- N-Nitroso-Nebivolol
- N-Nitroso-Nortriptyline (Amitriptyline, Nortryptyline)
- N-Nitroso-Paroxetine
- N-Nitroso-Perindopril
- N-Nitroso-Phenylephrine
- N-Nitroso-Piroxicam
- N-Nitroso-Pramipexole
- N-Nitroso-Proline
- N-Nitroso-Propranolol
- N-Nitroso-Pseudoephedrine
- N-Nitroso-Quinapril
- N-Nitroso-Ramipril
- N-Nitroso-Rasagiline
- N-Nitroso-Ropivacaine
- N-Nitroso-Salbutamol
- N-Nitroso-Sertraline
- N-Nitroso-Sotalol
- N-Nitroso-Tadalafil
- N-Nitroso-Tamsulosin
- N-Nitroso-Tetryzoline
- N-Nitroso-Zolmitriptan
- Methyl N-methyl-N-nitrosoanthranilate



#### **Identification of Foreign Particles (FP)**

The presence of foreign particles (FP) in sterile pharmaceutical products can affect their efficacy and safety. FP may originate from both organic and inorganic sources, as corroded or damaged equipment parts, cross contamination during the process or from biological sources.

Mérieux NutriSciences has developed various strategies and complementary approaches for the identification of foreign visible and subvisible particles, using sophisticated instrumentations combined with a pool of experts in different fields permit to our expert to develop different approaches:

- Isolation of the foreign particle(s) in clean room (if needed)
- Application of non-destructive complementary analytical techniques for the chemical/ morphological characterization
- Exhaustive report elaboration

#### Morphological characterization

#### Microscopic examination for visible and sub-visible particles.

The technique allows a first evaluation of sample and the information acquisition order to decide eventual further microbiologic analyses. In some cases, it allows the identification FP.

#### **Elemental characterization**

**SEM/EDS.** The association between SEM (Scanning Electron Microscope) and EDS (Energy Dispersive Spectrometry) allows to carry out microanalyses on small organic and inorganic particles with non-destructive analysis.

**TEM/EDS.** TEM (Transmission Electron Microscope - maximum potential magnification of 1 nanometer) and EDS (Energy Dispersive Spectrometry) allows to extend the investigation to nanoparticles and relative aggregates/agglomerates.

#### **Spectral identification**

**FT-IR microscopy** allows to carry out spot FT-IR analysis on small particles above 0,1mm and is suitable for both organic and inorganic materials.

**μ-FT-IR/Chemical Imaging** technology is the golden standard to detect and identify microparticles and microplastics of dimension between 10μm and 1mm and is substitutive or complementary to FT-IR microscopy.



#### Extractables & leachables studies

Extractables and Leachables studies provide a full-integrated testing strategy together with toxicological assessment and risk analysis, in 6 main steps:

- 1. Profiling of extractables: generation of the extract
- 2. Characterization of extractables:
  - a. Screening research of VOC, SVOC and NVOC using different techniques (e.g. TOC, HS-GC/MS, GC-MS, GC-HRMS, HPLC UV/DAD, LC-MS/MS, LC-HRMS)
  - b. Targeted analysis of elemental impurities and anions using different techniques (e.g. AAS, ICP-MS, IC)
  - c. Targeted analysis for specific compounds of toxicological concern, using dedicated methods that focus on monomers, additives and extractables typical of the material considered (more than 150 targeted methods available)
  - d. Extractable nanoparticles and microplastics identification
- 3. Primary and secondary leachables profile
- 4. **Unknown** extractables/leachables tentative identification by HRMS techniques (if needed)
- 5. Toxicological evaluation and risk assessment
- 6. Development and validation of targeted methods suitable for the quantification of critical leachables

#### Glass delamination

Testing strategy according to USP <660> "Containers" –Glass" and USP <1660> "Evaluation of the inner surface durability of glass containers":

- 1. Determination of visible and subvisible glass particles
- 2. Determination of extracted elements
- 3. Characterization of glass inner surface by SEM/EDS

#### **Analytical techniques**

- HPLC-ELSD, HPLC-MS/MS, HPLC UV/DAD, IC
- LC-MS/MS, LC-HRMS Q/Orbitrap
- HS-GC, HS-GC/MS, GC/FID, GC-MS, GC-HRMS Q/Orbitrap
- ICP-OES, ICP-MS, AAS
- MALDI-TOF
- TOC
- SEM/EDS, TEM/EDS

#### **OUR ACCREDITATIONS**

Our experience on validation studies for drug products, and our high laboratory standards - in compliance with GMP, GLP, and ISO 17025 - allow us to perform extractables and leachables studies that have recognized value by international regulatory authorities such as the FDA:

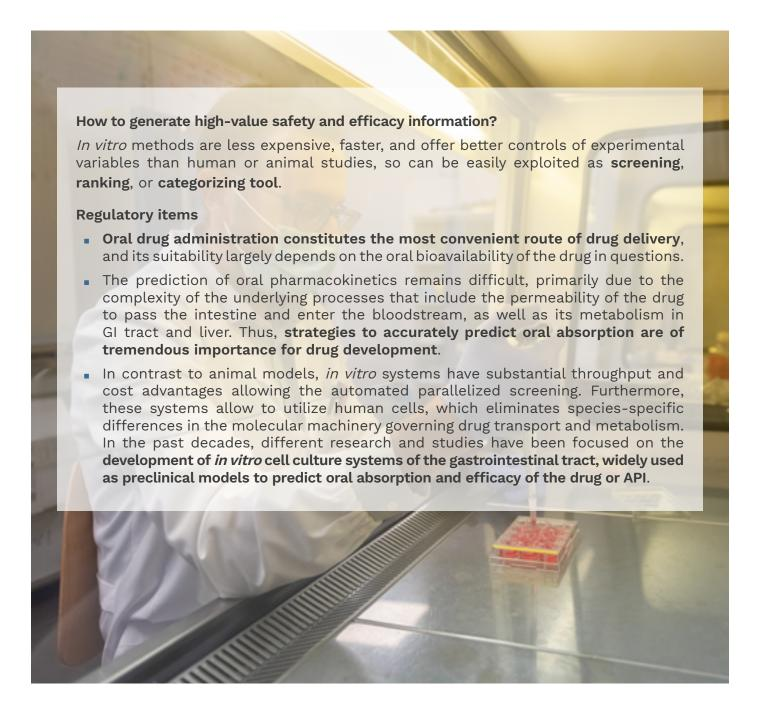
- Mérieux NutriSciences E&L laboratories employ methods compliant with ISO 17025:2005 standard, and certified by Accredia, the Italian accreditation body;
- accreditation and validation of migration test methods on specific FCM compounds (depending on compound).

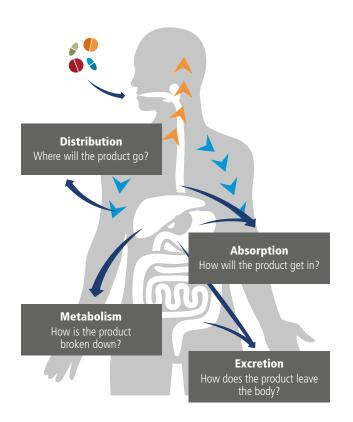
### ABSORPTION STUDIES

*In vitro* testing *and models* support all pharmaceuticals manufacturing process, from the idea to the commercialization of a product. Thanks to different in vitro applications, it is possible to mimic the effects of drugs through **biological models and absorption studies, performing several screening tests** as:

- identifying the best active ingredient for a chosen purpose
- optimizing the formula to improve its biological activity and properties
- preliminary evaluation of bioaccessibility/bioavailability
- efficacy evaluation

to preliminarily evaluate product, ingredient or formulation before to proceed with the clinical trial.



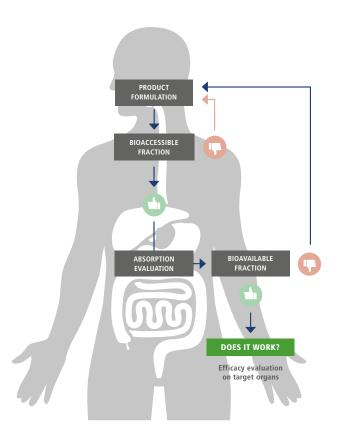


# *In vitro* models for Customized absorption studies

Our experts can develop various and customized in vitro models for different applications able to mimic the behaviour of drugs through biological models and absorption studies, performing several screening tests to preliminarily evaluate product, ingredient or formulation before to proceed with the next step evaluation (e.g. clinical trial).

The biological models are composed of **biological fluids** that represent the digestive process, plasma serum, brain tissue, heart and blood, prostate and many others.

The models are implementable and adaptable according to the type of fluid or study to be carried out, and according to the customer's needs.



#### Our in vitro models available

- Oral Sublingual Model
- Gastro-Intestinal Model
- Mucosal Model
- Hepatic Model
- Prostate Model
- Cardiovascular Model

and other ad hoc models can be developed

# **R&D AND VALIDATION ACTIVITIES**

Quality is always an **imperative prerequisite** when we consider any product and it becomes prime when it relates to life saving products like pharmaceuticals. **The concept of Validation is the overall expression for a sequence of activities in order to demonstrate and document that a specific product can be reliably manufactured by the designed processes (so it is closely related to the substance quality).** 

Thanks to highly qualified experts and state-of-the-art instruments, Mérieux NutriSciences offers services as:

- Method development or optimization
- Method validation (including inter-laboratory validation)
- Forced degradation studies: acidic, basic, oxidative, heat, light exposure stress tests performed to identify potential degradants of the API and verify the stability indicating properties of the analytical procedure(s)



# **STABILITY & STORAGE**

Formal stability studies (long term, accelerated and intermediate) are undertaken on primary and/or commitment batches according to a prescribed stability protocol to establish or confirm the re-test period of an API or the shelf life of a finished product.

ICH-compliant, climate controlled storage facilities, including:

- 58 m³ walk-in room (n. 2)
- 44 m³ walk-in rooms (n. 2, one equipped for low humidity conditions)
- 22 m³ walk-in rooms (n. 7)
- 1,5 m<sup>3</sup> cabinets (n. 5, one equipped for photostability testing)
- Various dimensioned cabinets for customized storage conditions and a complete range of ICH climatic conditions

The following **stability conditions** are available for pharmaceutical stability storage:

- 25°C ± 2°C / 60% RH ± 5% RH
- 30°C ± 2°C / 65% RH ± 5% RH
- 30°C ± 2°C / 75% RH ± 5% RH
- 40°C ± 2°C / 75% RH ± 5% RH
- 40°C ± 2°C / <25% RH
- Photostability (according to ICH Q1B, option 1 & 2)
- Transport Stability (freeze and thaw, cycle test)
- In-Use Stability
- Customized conditions available

All conditions are continually monitored and recorded with back-up systems ensuring a totally secure and controlled environment. Access, alarms and changes are under audit trail and electronic signature according to the Annex 11 of the EU GMP and the Part 11 of 21 CFR.



# **CLEANING & DISINFECTANTS VALIDATION**

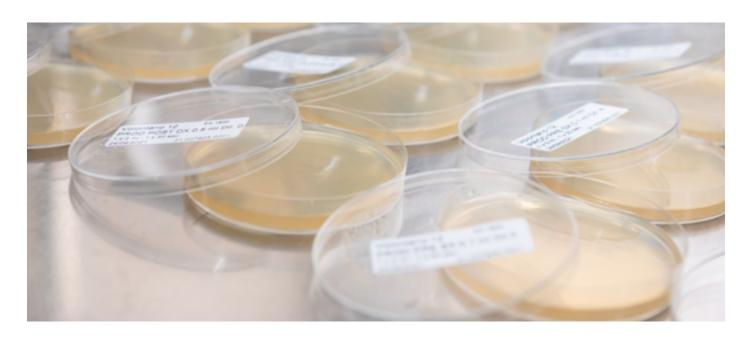
#### **Cleaning validation**

- Determine chemical residues or biological contamination
- Selection of appropriate detection methods
- Development of specific methods for the detection/quantification of contaminants
- Analytical cleaning method validation

#### Disinfectants validation (effectiveness against target organisms)

Efficacy tests on disinfectants used in the medical, veterinary, industrial or domestic area according to national and international standards (EN 13704, EN 13697 and USP<1072>) are performed against following organisms (*not exhaustive list*):

- **Bacteria** (Gram-negative and Gram-positive) (e.g.: Staphylococcus aureus, Escherichia coli, Pseudomonas aeruginosa, Enterococcus hirae, Salmonella typhimurium, Listeria monocytogenes, Enterococcus faecium, Legionella pneumophila, Proteus vulgaris, MRSA, MRSE, VRE, Enterobacter cloacae)
- Yeasts and Molds (e.g.: Candida albicans, Saccharomyces cerevisiae Aspergillus brasiliensis)
- Spores (e.g.: spores of Bacillus subtilis, spores of Bacillus cereus)
- **Mycobacteria** (e.g.: *Mycobacterium tuberculosis and Mycobacterium terrae*)
- **Bacteriophages** (e.g.: Bacteriophage P001 and P008)
- Viruses (e.g.: Poliovirus type 1, Adenovirus type 5, Murine Norovirus, Murine Parvovirus, Vacciniavirus, Aujeszky's, Bovine Viral Diarrhea, Porcine and Bovine Enterovirus, Hepatitis A virus, Human Respiratory Syncytial Virus, Human coronavirus, Bovine Parainfluenza, Cardiovirus, PRRSV, Pseudorabies)
- Isolated strains



# **ENVIRONMENTAL SERVICES**

Pharmaceutical companies are every day called to demonstrate operational excellence due to the very serious and important product they realize: this commitment is also reflected in the precise control of working environment and, nowadays more and more important, in the control and reduction of their impact on the external environment.

**Industrial hygiene** is the focus for whom is responsible for workers' risk monitoring, and in pharmaceutical factories, chemical, biological and physical agents should be monitored to **guarantee the safety and the comfort in the working environment**.

- Water monitoring: drinking and process water waste water
- Waste management programs characterization
- Indoor/Outdoor environment drinking and process water waste water
- Emissions
- Environmental monitoring



# OTHER SERVICES

# **OUR SERVICES ON MEDICAL DEVICES**

Our services to support customers in the **development of the testing plan** to determine which studies are necessary to ensure that the device is safe and effective, meeting the essential requirements for affixing the **CE mark on the product**.

#### **Analytical strategies**

- Regulatory support & Risk assessment
- Quality controls & Stability
- Biological Safety assessment
- Efficacy evaluation
- Process validation
- Human factor services

# **OUR SERVICES ON BIOCIDAL PRODUCT**

The <u>Regulation on biocidal products</u> (BPR, Regulation (EU) 528/2012) requires all products to be authorised by a competent authority before they are placed on the market. Authorities can only grant authorisation if the evaluation they carried out shows that **the use of the product is safe** for human and animal health, and the environment. The product must also be **proven to be effective** for its intended uses.

### Analytical strategies

- Effectiveness against target organisms
- Physico-Chemical Tests
- Stability
- Toxicological studies
- Compatibility Tests
- Consultancy and regulatory support

# **ACKNOWLEDGEMENTS & AUTHORIZATIONS**

QC laboratory authorization for human medicinal products (AIFA)

QC laboratory authorization for medicinal products for veterinary use

FDA establishment inspection report

GLP certificate

GMP certificate for human medicinal products (AIFA)

GMP certificate - health ministry (vet medicinal products)

ISO 9001:2015 certification

Authorization for use of internationally controlled substances

License for drug precursors

Approved organisation carring out r&d activities for the recognition of the french credit D'impot recherche (CIR)

Accredia accreditation for efficacy studies on biocide products and viruses detection Authorization to analytical controls on presidi medico chirurgici (PMC)

EcoVadis sustainability rating (2021)

















# One-stop shop pharma facility

# **Mérieux NutriSciences**

A STRONG PRESENCE IN EUROPE AND WORLDWIDE



MÉRIEUX NUTRISCIENCES OFFERS ITS SCIENTIFIC EXCELLENCE IN
PHARMACEUTICAL, FOOD, CHEMICAL, BIOCIDE AND COSMETIC PRODUCTS
TESTING AND CONSULTING TO ENSURE SUPPORT, OPTIMAL REACTIVITY
AND FLEXIBILITY TO ITS CUSTOMERS ALL OVER THE WORLD.



Better Food. Better Health. Better World.



#### Mérieux NutriSciences

Via Fratta 25, 31023 Resana (TV), Italy Ph. +39 0423 7177 E-mail: gxp.italy@mxns.com

www.merieuxnutrisciences.com/eu



Follow us - Mérieux NutriSciences Italia