

# Formulating CARBOWAX<sup>TM</sup> SENTRY<sup>TM</sup> PEGs in ointment applications

Topical drugs are often preferred due to their ease of application and affordability, which make them ideal for at-home consumer use and high patient compliance. The market for these drugs is expected to grow at an average of six percent over the next several years, driven by high rates of both skin diseases and burn injuries, as well as an increasing incidence of diabetes and eye diseases.

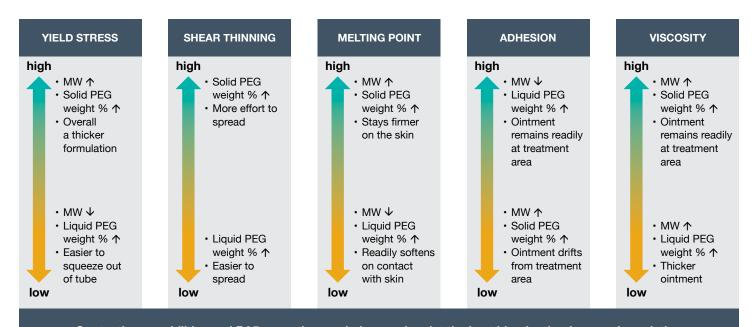
Topical drugs come in many forms, the most common of which are creams, ointments and gels. Ointments usually contain greater than 50% hydrocarbons, waxes or polyols and less than 20% water and other volatiles. They are typically divided into four classes according to the type of base: hydrocarbon, absorption, water-removable, and water-soluble. Polyethylene glycols (PEGs) are commonly used as water-soluble bases in ointments because they spread evenly over application areas and can be easily removed with water. The following study will focus on ointment formulations and the role of PEG excipients, such as CARBOWAX™ SENTRY™ on desired finished drug properties including formulation stability, melting point and mechanical and rheological properties.

Choosing the proper molecular weight (MW) and and ratio of solid and liquid PEGs for an ointment formulation can be challenging due to tradeoffs in performance among the required properties of the finished product. Therefore, formulating is often a matter of optimizing performance across a range of desired attributes, as shown in the figure below. Each of these elements is explored in more detail on the following pages.

#### **Definitions**

The ratio and molecular weight (MW) of PEGs used in the ointment formulation impact the physical properties of the finished formula. For simplicity, a low MW PEG can be considered a PEG that is liquid at room temperature, such as CARBOWAX<sup>TM</sup> SENTRY<sup>TM</sup> PEG 300 and CARBOWAX<sup>TM</sup> SENTRY<sup>TM</sup> PEG 400. Conversely, a high MW PEG can be considered a PEG that is solid at room temperature, such as CARBOWAX<sup>TM</sup> SENTRY<sup>TM</sup> PEG 1450 and higher. Throughout the study below the blend ratio is often referenced. The blend ratio (BR) is defined as:

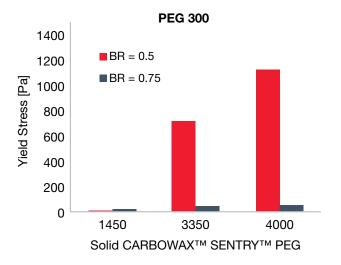
$$BR = \frac{wt\% \text{ liquid PEG}}{wt\% \text{ liquid PEG+wt\% solid PEG}}$$



Our testing capabilities and R&D expertise can help you pinpoint the best blend ratios for your formulation.

#### **Yield stress**

The first step to applying an ointment is to exert a force to squeeze the ointment out of tube. Yield stress can be used to characterize this process. A higher yield stress means greater force is required to squeeze the product out of the tube and onto the skin. The yield stress can be increased by increasing the MW of the solid PEG or increasing its use level (thereby decreasing the BR), as shown in Figure 1 below.



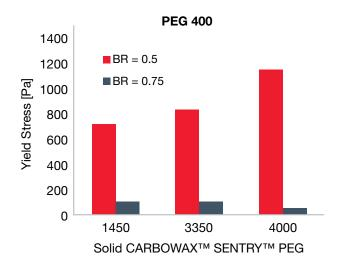
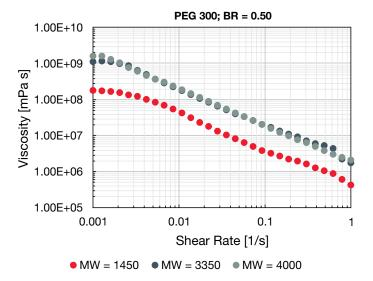
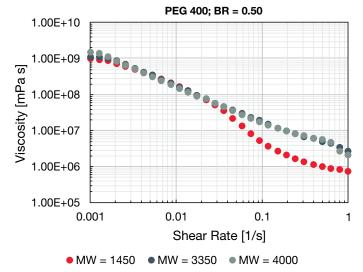


Figure 1. Yield stress for various PEG blends

#### **Shear stress**

After applying an ointment, a shear stress is applied to spread the ointment onto the skin. The shear rates used to apply topical ointments are typically in the range of upper hundreds to lower thousands of reciprocal seconds. Figure 2 below shows flow curves measured for different formulations. At higher shear rates, the formulation using high MW PEGs is higher in viscosity, indicating a higher resistance to application. The shear stress can be optimized by adjusting the blend ratio.





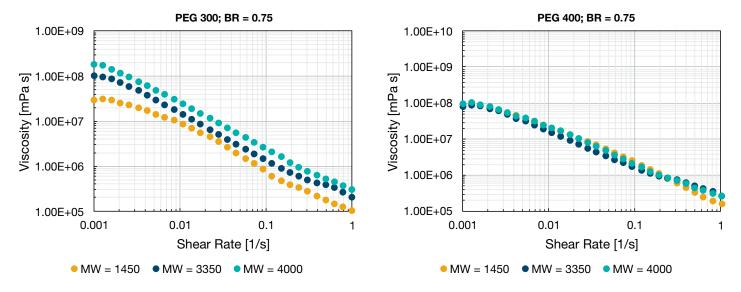


Figure 2. Shear rates curves for various PEG blends

# **Melting point**

Ointments should have the ability to soften into a semi-solid during the application process so that they can be spread evenly over an application area. Softening can be adjusted by changing the PEG MW and BR between liquid and solid MW to tailor the melting point of the ointment. Solid PEG with MW above 1450 g/mol allows the melting point of the ointment to be above human body temperature about 37°C. This is critical to maintaining a semi-solid form so that the ointment remains localized at the application area.

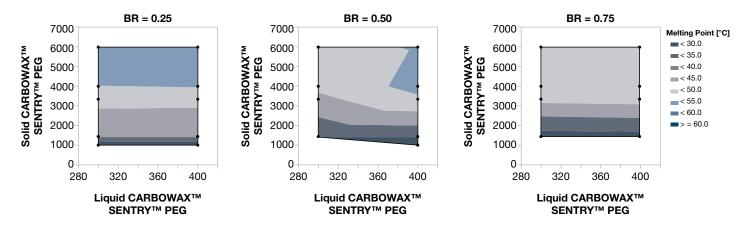


Figure 3. Melting point diagrams for various PEG blends



#### Firmness and adhesion

Texture parameters such as firmness and work of adhesion of semi-solids are important for product performance as well as for consumer acceptance. Firmness relates to the viscosity of the product, while adhesion relates to spreadability and governs the ability of the ointment to remained localized at a treatment area. PEG polymers have a unique property as they add a silky texture to the semi-solid product without an undesirable greasy feeling. At 0.50 blend ratios, firmness and adhesion are inversely related; as you increase the MW of the solid PEG, the firmness increases while adhesion decreases. Utilizing a higher blend ratio, such as 0.75, will cause the firmness and adhesion to move in parallel. Therefore, you can either increase both firmness and adhesion at the same time by utilizing a higher MW PEG.

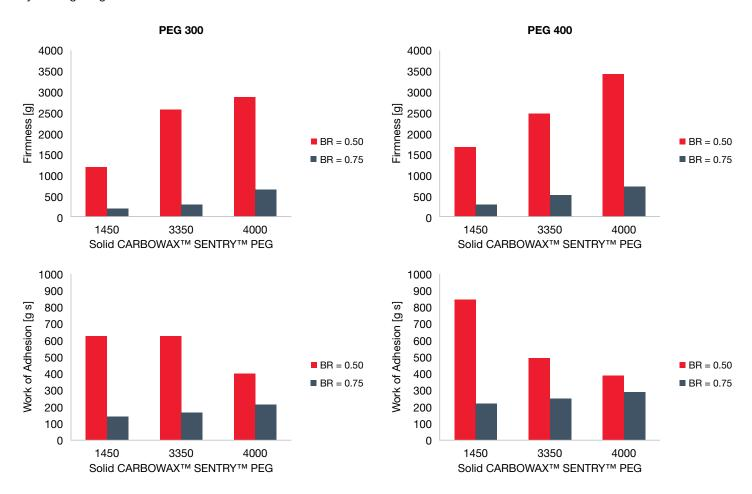


Figure 4. Firmness and adhesion for various PEG blends



## **Ointment stability**

Ointment stability is critical to product shelf life both before and after consumer purchase. Certain combinations of PEGs and blend ratios can produce unstable ointments. In general, using higher MW solid PEGs produce a more stable ointment regardless of BR and choice of liquid PEG, as shown in the phase diagram below. Unstable ointments can be characterized as containing both solid and liquid domains with a glossier appearance. The texture may also be inconsistent throughout the mixture; for example, harder near the edges and softer at the center. By contrast, stable ointments have a uniform, matte appearance.

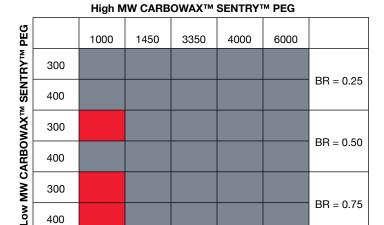


Figure 5. Phase Diagram Comparing PEG Blends. Red boxes denote unstable ointment formulations.

# Drug release profile from ointments

A Franz diffusion cell is commonly used to measure drug release profiles in vitro. Dow can assist in testing formulations of various PEG compositions and blend ratios to optimize your formulation.

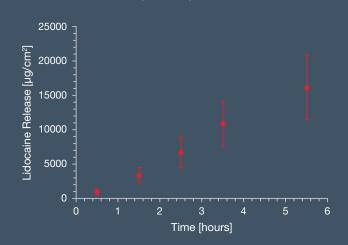


Figure 6. Release of Lidocaine from PEG 400/3350

Ointment, Blend Ratio = 0.50. Consistent with benchmark literature ointments, it took approximately 2.5 hours for 50% of the lidocaine to be released from the ointment.



#### Collaborate with us

There are many factors to consider when formulating an ointment and due to competing tradeoffs it can be very time consuming to test all parameters in the lab. In order to minimize this effort for our customers, Dow has developed an empirical model to predict the melting point, adhesiveness, and yield stress of ointments as a function of PEG molecular weight and blend ratio to assist customers with their PEG-based formulation development. This model can be leveraged to help optimize product formulation to achieve desired properties and minimize time spent in the lab, thereby accelerating the product development process.

Visit dow.com to contact us to learn more or to request a sample.



### **About Dow**

Dow (NYSE: DOW) combines global breadth, asset integration and scale, focused innovation and leading business positions to achieve profitable growth. The Company's ambition is to become the most innovative, customer centric, inclusive and sustainable materials science company, with a purpose to deliver a sustainable future for the world through our materials science expertise and collaboration with our partners. Dow's portfolio of plastics, industrial intermediates, coatings and silicones businesses delivers a broad range of differentiated science-based products and solutions for its customers in high-growth market segments, such as packaging, infrastructure, mobility and consumer care. Dow operates 106 manufacturing sites in 31 countries and employs approximately 35,700 people. Dow delivered sales of approximately \$39 billion in 2020. References to Dow or the Company mean Dow Inc. and its subsidiaries. For more information, please visit www.dow.com or follow @DowNewsroom on Twitter.

Industrial Solutions	US		dow.com
	Toll Free	800 441 4DOW	
		989 832 1542	
	International		
	Europe / Middle East	+ 800 36 94 63 67	
	Italy	+ 800 783 825	
	Asia / Pacific	+ 800 77 76 77 76	
		+ 60 37 958 3392	
	South Africa	+ 800 99 5078	

Images: AdobeStock\_127329122, AdobeStock\_143812274, AdobeStock\_243441374, AdobeStock\_272629696

NOTICE: No freedom from infringement of any patent owned by Dow or others is to be inferred. Because use conditions and applicable laws may differ from one location to another and may change with time, Customer is responsible for determining whether products and the information in this document are appropriate for Customer's use and for ensuring that Customer's workplace and disposal practices are in compliance with applicable laws and other government enactments. The product shown in this literature may not be available for sale and/or available in all geographies where Dow is represented. The claims made may not have been approved for use in all countries. Dow assumes no obligation or liability for the information in this document, References to "Dow" or the "Company mean the Dow legal entity selling the products to Customer unless otherwise expressly noted. NO WARRANTIES ARE GIVEN; ALL IMPLIED WARRANTIES OF MERCHANTABILITY OR FITNESS FOR A PARTICULAR PURPOSE ARE EXPRESSLY EXCLUDED.

®TM Trademark of The Dow Chemical Company ("Dow") or an affiliated company of Dow

© 2023 The Dow Chemical Company. All rights reserved.

2000024765-6403 Form No. 118-01898-01-0923 S2D